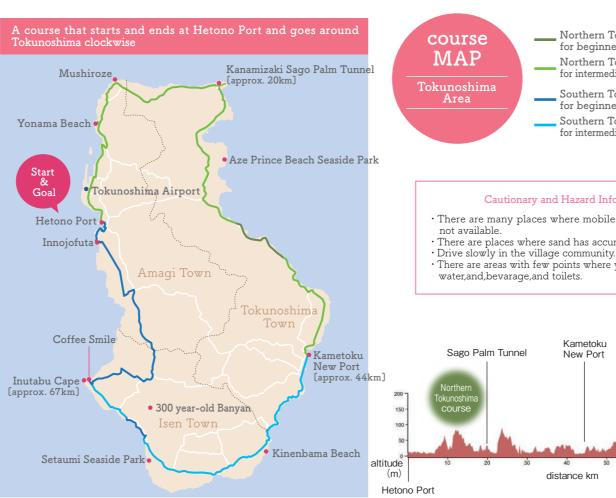




Tokunoshima Area







- · There are many places where mobile phone reception is
- · There are places where sand has accumulated.
- · There are areas with few points where you can get drinking



# Rules & Manners

#### Five rules to follow to eusure safety when riding a bicycle in Kagoshima

- 1. Bicycles are generally allowed on roadways, with exceptions on sidewalks.
- 2. On the road, ride on the left side.
- 3. On the sidewalk, give priority to pedestrians and ride slowly
- 4. Obey safety rules. O Prohibition of drunk riding, double riding, and parallel riding.
- Turn on lights at night. O Comply with traffic lights, stop temporarily, and check safety at intersections.
- 5. Wear a helmet.

## Please observe the Kagoshima Bicycle Ordinance!

- 1. It is compulsory to enroll in bicycle liability insurance, etc.
- 2. It is the duty of parents to ensure that children under junior high school age wear helmets.

3. Bicycle users are also required to make efforts to wear helmets.



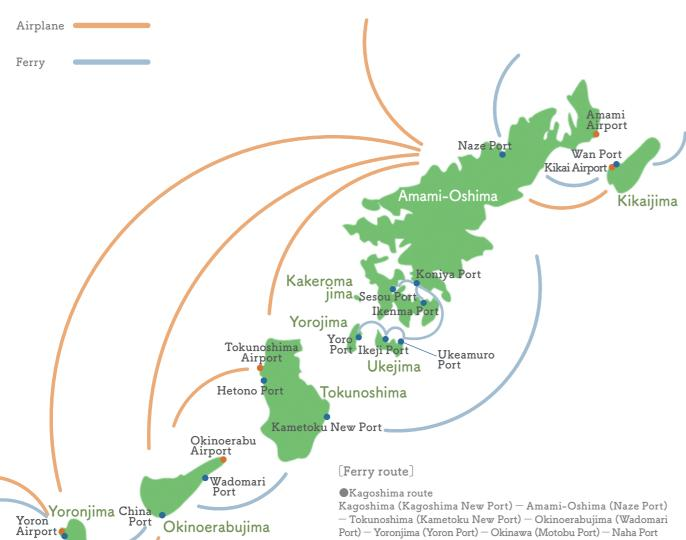
Kagoshima Prefectural Government Oshima Branch Office/Feb.2024

# **Amami Islands Access MAP**



#### [Air route]

- Tokyo (Haneda, Narita), Osaka (Itami, Kansai), Fukuoka, Okinawa Amami-Oshima
- ●Kagoshima Kikaijima, Amami Oshima, Tokunoshima, Okinoerabujima, Yoronjima ■Amami Oshima — Kikaijima, Tokunoshima, Okinoerabujima, Yoronjima
- Tokunoshima Okinoerabujima, Okinoerabujima Okinawa, Yoronjima Okinawa



Yoron Port

- Port) Yoronjima (Yoron Port) Okinawa (Motobu Port) Naha Port
- Kagoshima (Kagoshima Main Port North Pier) Kikaijima (Wan Port) — Amami-Oshima (Naze Port) — Amami-Oshima (Koniya Port) — Tokunoshima (Hetono Port) — Okinoerabujima(China Port)
- ●"Kakeroma""Setonami"routes Amami-Oshima (Koniya Port) — Kakeromajima (Sesou Port) Amami-Oshima (Koniya Port) — Kakeromajima (Ikenma Port)
- Amami-Oshima (Koniya Port) Ukejima (Ukeamuro Port) - Ukejima (Ikeji Port) - Yorojima (Yoro Port)

\*\*Ports of call on the "Kagoshima route" and "Kikai route" are subject to changing due to weather condition (except for Amami-Oshima). Please check 2 hours prior to the scheduled port of call.



**AMAMIIslands** Cycling Guide

### Rent-a-cycle

- [Kikaijima] Airport Shop Rental Bikes/Bicycles Kikai Town, Oshima-District TEL0997-65-4388
- Kikai Daiichi Rental Car Kikai Town, Oshima District TEL0997-65-2111 [Tokunoshima] • Mori Motors Isen Town, Oshima District TEL0997-86-2257
- 2 Ueda Motors Tokunoshima Town, Oshima District TEL0997-82-0216
- 3 Mihara Motors Amagi Town, Oshima District TEL0997-85-4090 [Okinoerabujima] Taniyama Motors WadomariTown, Oshima-District TEL0997-92-0180
  - Charinko Charly Wadomari Town, Oshima District TEL070-8944-6313
  - Island-Cycles. Wadomari Town, Oshima District TEL0997-92-1283
- Namura Motors (China Honda Sales) China Town, Oshima District TEL0997-93-2254
- [Yoronjima] Voron Honda Sales Store Yoron Rental Car Yoron Town, Oshima District TEL0997-97-3633
  - Yoron Island Nangoku Rental Car Yoron Town, Oshima District TEL0997-97-2141
  - Noda Motors YoronTown, Oshima-District TEL0997-97-3926
  - Pricia Resort Yoron YoronTown, Oshima-District TEL0997-97-5060

### Bicycle Shop

- [Kikaijima] Shinki Motors KikaiTown, Oshima-District TEL0997-65-2045
  - Makiguchi Motors KikaiTown, Oshima-District TEL0997-65-0104
- [Tokunoshima] 1 Mori Motors IsenTown, Oshima-District TEL0997-86-2257
- 2 Ueda Motors Tokunoshima Town, Oshima District TEL0997-82-0216 4 Ishida Shokai Tokunoshima Town, Oshima District TEL0997-82-0143
- [Okinoerabujina] Taniyama Motors Wadomari Town, Oshima District TEL0997-92-0180
- Namura Motors (China Honda Sales) China Town, Oshima District TEL0997-93-2254 [Yoronjima] Noda Motors Yoron Town, Oshima District TEL0997-97-3926





# Access

Flight schedules and routes are subject to changing depending on the season. Please check each company's website.

[Bicycle consignment contract conditions]

Conditions vary from company to company, but in the case of small aircraft, we cannot guarantee that we will be able to keep the your bicycle. Please check with each company's website.



JAL







# Ferry schedules and service dates are subject to changing depending on the time of year. Please check each company's website for details.

[Bicycle baggage conditions]

Bicycles may be checked in as checked baggage for a fee. Bicycles may be treated as free baggage if they are placed in a wheeled bag. (Please check with the ferry company for details on the type of baggage to be carried.)

- Kagoshima route TEL099-226-4141 / Kikai route TEL099-222-2338 · Marix Line
- Marix Line Reservation Center TEL099-225-1551 · Setouchi Town
- "Kakeroma" "Setonami" route TEL 0997-72-4560 (Ship Traffic Section, Commerce, Industry and Transportation Division)











Setouchi Town Ship Traffic Section

## Activities for cycling

- Musubiya TEL080-3903-2704
- · Mt.Inokawa Ride Course
- · An adventure course aimed at unexplored waterfalls
- · Night cycle safari tour
- · Completely custom-made E-bike tour, etc.

### Tokunoshima transportation (bus/taxi) information

- Tokunoshima Sougou Rikuun
- Tokunoshima Town, Oshima District Bus/taxi common TEL0997-82-1211
- Hotel New Nishida Taxi Tokunoshima Town, Oshima District TEL0120-330-300
- Akimaru Taxi Tokunoshima Town, Oshima District TEL0120-213-889
- Kvodo Taxi Tokunoshima Town, Oshima District TEL0997-83-0012
- Isen Taxi Isen Town, Oshima District TEL0997-86-2104

### Amami Islands Coin Locker

[Amami-Oshima] Amami Airport/Naze Port Waiting Area/AiAi Square (Temporary Baggage Storage) [Kikaijima] Kikai Airport Terminal (Temporary Baggage Storage)

Kikai Wan Port Passenger Waiting Area (Temporary Baggage Storage) [Tokunoshima] Tokunoshima Airport

[Okinoerabujima] Okinoerabu Airport/Wadomari Port Terminal Waiting Area [Yoronjima] Yoron Island Airport/Yoron Port Ferry Passenger Waiting Area

# Kagoshima Prefecture Tourist Information Site

Kagoshima Prefecture Kagoshima Prefecture Tourism Site







# Amami Islands Tourist Sites

(GIA) nami Islands ourism and ets Association	Kikaijima Tourism and Products Association	(GIA) Amami-Osh Tourism an Products Feder






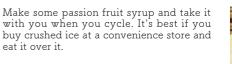


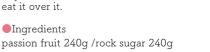


# Cycling picnic

### Introducing sweet recipes recommended for cyclists using special products from each island!

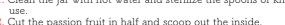












2. Cut the passion fruit in half and scoop out the inside 3. Pour the same amount of rock sugar as the contents of the passion

fruit into the jar. 4. Wait about 2 weeks and it will be completed.

# Brown sugar Serta andagi

It's the perfect snack while cycling.

• Ingredients (for 5~6 pieces)



- Add salad oil to 2 and mix. Add the flour and baking powder and mix.
- Roll into a ball the size of a ping pong ball. 6. Add the ingredients from Step 5 to oil heated to 170°C and brown

#### Protecting and enjoying the nature Be sure to follow prohibited areas! of the Amami Islands To preserve the natural environment, do not enter the woods or

## Drive in a way which is kind to both people and animals of the island.

Please be careful not to drive too fast to protect the lives of living animals. In the Amami archipelago that is rich in nature, wildlife can be seen even on the main roads. Be especially careful on roads at night where signs of living things are posted

The Amami Islands has a history of separation from the

continent and the rise of coral reefs, and the climate is warm and

rainy throughout the year, making it home to a diverse

ecosystem of endemic species.

# 2 Keep your distance from rare wild animals and plants.

You may be lucky if you encounter rare animals and plants by came, but be sure to keep your distance so you don't startle them or step on them. Just observe and take photos. There are areas and species of animals and plants for which capture or collection is prohibited by law or oridinance.

# Use reef-safe sunscreen for the beauty of our oceans.

Make sure that it does not contain ingredients such as oxybenzone and oxtinoxate that are harmful to coral reefs and marine life. We recommend a completely organic mineral sunscreen that is free of all chemicals.

#### Bring a resuble bag, your own bottle, and your own straw

Marine pollution caused by plastics has a various adverse effects on animals and marine plants. Let's act so that we, as travelers, do not destroy the scenery and natural environment with plastic bags and plastic bottles.

#### archipelago is to travel deep, but be sure to follow the quidelines and travel safely.

side roads off the sidewalks and open space. There is hidden

Habu that is very dangerous. The appeal of the Amami

Use of eco tour guide. In order to prevent overtourism and protect the ecosystem, we recommend the use of guides who are knowledgeable about the island's nature and culture. Also, please note that in some areas where there are many endemic animals, advance reservations

may be required to pass through at night.

# Always take your trash home.

Environmental deterioration and the impact on ecosystems have become a serious problem in a wide range of areas. Be sure to take home any trash you put out. Also, be sure to pick up any fallen trash.

# Please follow the rules specific to each area.

leisure activities. Please follow the rules and enjoy your trip.

Each island has its own local rules of nature observation and

Invasive species are a major threat to rare plants and animals. Before entering the forest, be sure to remove mud from the soles of your shoes and equipment, and use disinfectant spray. Avoid artificially introducing species, even if they are native species.

Do not introduce or spread alien species.

# Brown sugar granola

High-calorie granola is recommended when you go cycling! One bite will remind you of the sugar cane fields of the Amami islands.

Ingredients 6 servings granola 130g / sesame/mixed nuts (unsalted) 50g (A)brown sugar 50g / (A)honey 50g / (A)unsalted

and heat it in the toaster for 3 minutes.

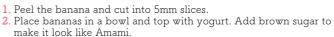
# • How to cook

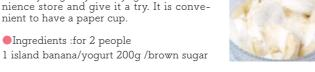
- Spread a parchment paper on a baking tray.
  Put (A) in a bowl and heat it in a 600W microwave for 2 minutes.
- 3. Add granola, sesame seeds and mixed nuts and mix everything
- 4. After putting step 3 into the vat, use a cookie sheet to press down on the top to smooth the surface. 5. Place the cookie sheet mold from step 4 on the top of the toaster
- 6. Once it has cooled down, cool it in the freezer and cut it to your desired size.

#### Island banana yogurt If you find shop selling island bananas while cycling, buy some yogurt at a conve-

nient to have a paper cup. • Ingredients :for 2 people

l island banana/yogurt 200g /brown sugar • How to cook







until cracks form in the dough. About 4-6 minutes.

